

# WAA 2024 Theme: Live With Purpose

- ★ <u>Listen</u> to Karen Worcester, Executive Director of Wreaths Across America, talk about this year's theme.
- ★ "Over the course of the last year, and then especially on the escort to Arlington last December, I listened to people who had gone through great adversity, and they'd taken that adversity and turned it around as a call to action to spend the rest of their lives making sure that every day was meaningful and that they lived with purpose," said Worcester. "For me, to live with purpose is a mindset." Karen Worcester, Executive Director of Wreaths Across America
- As part of this year's theme, we will be producing a monthly video series and corresponding lesson plans starting in February that speak to the 10 bouquets that make up a <a href="https://www.veteran's wreath">weteran's wreath</a> these are the 10 attributes or characteristics that WAA believes define our nation's servicemembers.
- ★ Read more on the WAA blog: 2024 THEME ANNOUNCEMENT



# Locations & Groups: What's the Difference?

The more Sponsorship Groups supporting a Location, the broader the reach and opportunity to place a wreath for each veteran!

Locations are
where the
veterans' wreaths
are placed during
a WAA wreath
laying ceremony.

Groups
collect
sponsorships
for veteran
wreaths.

## Unite your community by inviting other organizations to register as a sponsorship group!



**3-for-2:** A 3rd wreath will be sent to the location at no charge for every 2 wreaths sponsored through a group on this plan. This is a great way for your group to help maximize the number of wreaths placed on veteran graves.



**\$5 Back:** Your Sponsorship Group will receive \$5 back for every paid wreath sponsorship. This is a great way for your group to give back to your local community.



**No Plan:** This plan helps cover the Wreaths Across America overhead. This is a great way for your Sponsorship Group to support the behind-the-scenes work at headquarters.

# Tips for Getting Started in 2024!

Log in to the Dashboard and learn how to make the most of it!

Use the Dashboard Tutorial to get started.

Determine the Veteran Grave Count, then set a Sponsorship Goal that feels achievable for your location.

Bookmark the <u>Volunteer Resource Page</u> on your internet browser and become familiar with those resources.

Use the Wreath Day Planning Checklist in the Locations and Sponsorship Groups Handbook, then create a planning timeline for your location.



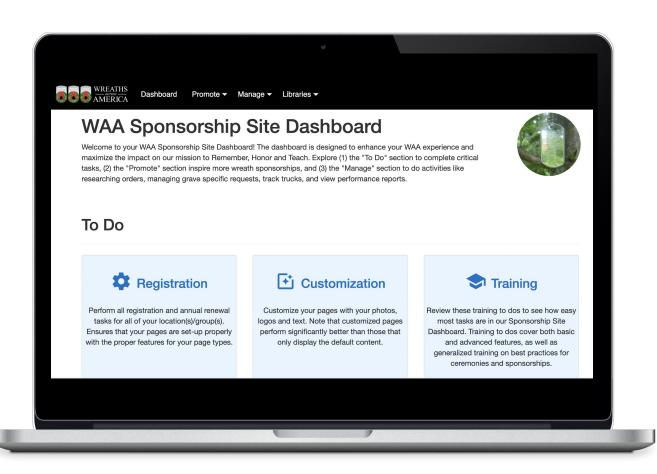
Create a team of volunteers to support you with planning and on wreath day, then delegate tasks and oversee their completion!

Join the <u>private Facebook group for</u>
<u>registered Location Coordinators</u>. It's a
great way to connect with other
volunteers!

Communicate your wreath laying ceremony plans with your supporters, community, and the local media.

Gather more support by creating a WAA Facebook page for your location where you can share details for your event!

# Why a Dashboard?



- The WAA Dashboard is where you will manage your group(s) and/or location(s).
- 2 Customize how your WAA page looks: personalize with photos, create a page alert, add a news article!
- Message your supporters and invite them to sponsor wreaths, attend your fundraising events, and let them know what to expect on wreath day.
- View the **Wreath Count Report** to see the total number of wreaths sponsored for your group(s) and/or location(s)!
- Keep track of **Grave Specific Requests** and see who has volunteered to help on wreath day.
- Thank sponsors for their generosity!

## Important to Know!

The wreaths are shipped based on the veteran grave count at your location, not the goal.



RESULTS
2024 SO FAR
401 Wreaths Sponsored
6.7% to Goal
5,599 To Go!

# What is the difference between the Veteran Grave Count and the Sponsorship Goal?

We ship based on your **Veteran Grave Count**, so it's important that you provide us with an accurate count of the maximum number of sponsored veteran wreaths you need at your location. Extras will be credited to your location the following year or if you prefer to gift extras to other locations in need, your Regional Liaison Team can set that up for you!

The **Sponsorship Goal** is linked to the Wreath-O-Meter on your location page. It turns green as wreaths are sponsored for your location, making it a great way to motivate your community to sponsor veteran wreaths.

Your Sponsorship Goal does NOT determine how many wreaths will be shipped to your location.

# How Many Wreaths Do You Have?

Reach out to your Regional Liaison Team if you have questions about an order!



RESULTS
2023 SO FAR
22 Wreaths Sponsored
73.3% to Goal
8 To Go!

Online Orders Process in 24-48 hours

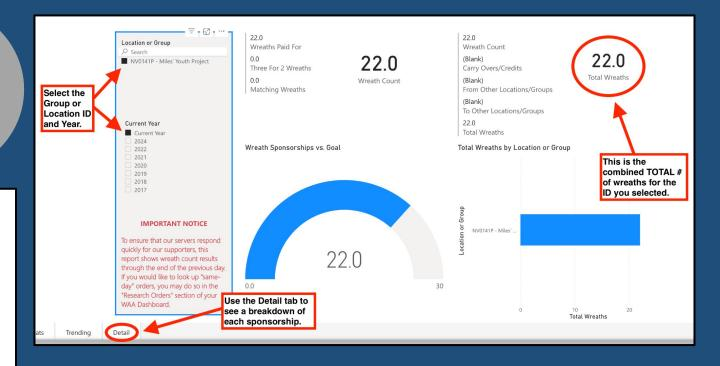
Mailed orders process in 3-4 weeks

#### 3 Places to View Orders

Wreath-O-Meter: Shows a live count of orders received.

**Wreath Count Report:** Is not live and syncs every 24 hrs during scheduled overnight system updates.

**Research Orders**: Shows a live count of orders received and is where you can individually thank each sponsor.



### **NEW Cutoff Dates for 2024!**

The November Educational Webinar goes into detail about what to expect for Cutoff this year. Mark your calendars!



- ★ While we accept sponsorships all year round, the last day that wreaths are guaranteed for delivery is the Cutoff Date. Sponsorships received after the Cutoff Date are not guaranteed for delivery this year, but we will do our best to get them on the truck for shipment. Any wreaths that don't get delivered for placement this year will be added as a credit for the location for next year, giving them a head start for 2025!
- ★ To give you as much time as possible to gather checks, we will email you a Cutoff Form a week before the Cutoff Date and you will fill out only if needed. It works similarly to an IOU by letting us know you have sponsorship funds on hand, will be mailing them to us within a week of Cutoff, and want them included in the wreath shipment for the location this year.
- ★ We always recommend making copies of the Tally Sheets and Order Forms that you mail in to help you track the processing of orders. To submit a Cutoff Form, you will be required to upload a copy of the Tally Sheet or Order Form.
- ★ Grave Specific Requests are not accepted on Cutoff Forms. Mailed Grave Specific Requests must be manually added to the Grave Specific Report on your Dashboard before Cutoff.

# Volunteer Resource Page

### Where Can I Find the Volunteer Resource Page?

Visit the main WAA page at <a href="https://www.wreathsacrossamerica.org">www.wreathsacrossamerica.org</a> and go to Resources, then Volunteer Resource Page.

### What Is The Volunteer Resource Page?

It is your go-to spot for all of the WAA approved (and updated!) order forms, documents, marketing materials, logos, press releases, webinar recordings, and volunteer tutorials.

#### What If I Want to Customize A Document?

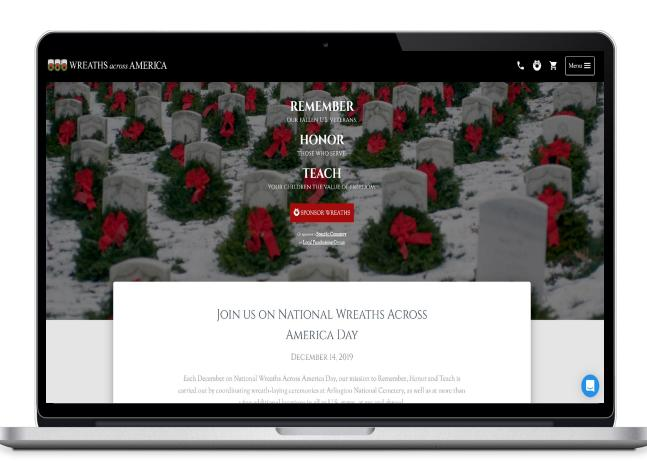
If you would like to customize an image or document, email the draft to your Regional Liaison Team prior to any printing or distribution to get approval from WAA. This is required.

#### Should I Use a QR Code?

Yes! Be sure to link it to the WAA group page you want to support so they get credit for the orders.



# **Stay WAA Connected!**



- We encourage all of our volunteers to connect with us online to share photos, stories, fundraising ideas and more!
- The Official WAA Facebook page can be found at www.facebook.com/WAAHQ.
- Registered Location Coordinators are invited to join our **private Facebook group**. Check your Registration Confirmation Email for details!
- Instagram: Follow us at @wreathsacross
  Twitter: Follow us @WreathsAcross
- YouTube: Subscribe to our WreathsAcrossAmerica channel for videos from past events, interviews and more.
- LinkedIn: Connect professionally with WAA by following our company page for organizational updates and information.

# Wreath Day Planning Checklist

Meet with the cemetery staff and have them sign the Contact at Location Form. Discuss any requirements they have for the wreath laying ceremony and ensure those are followed. Make sure parking is easy to find, close to the location and free (or at least validated).

Start planning the details of your ceremony, line up speakers, and decide how you want to handle the logistics of unloading the truck, parking on wreath day, distributing wreaths, placing grave specifics, and wreath clean-up.

Begin compiling a list of individuals and groups to invite. Involve as many people in your community as possible. Not sure where to start? Reach out to local veterans' groups for suggestions. You may want to plan flyovers, processions with Patriot Guard Riders, color guards, etc. Reach out to schools and other organizations in your community. Don't be afraid to think big: you can make the event as large as you wish. All we ask is that your event be open to public and remain non-political.

Reach out to your local rabbi to discuss the best way to honor and include the Jewish Veterans while respecting their culture. Let them know that individual members of the Jewish community may request a wreath, even if veteran wreaths are not being placed as a whole. Consult with the cemetery staff to ensure special requests are fulfilled for those wishing not to receive a wreath, as well as those in the Jewish community who may want one.



"We are not here to 'decorate graves.'
We are here to remember not their deaths,
but their lives."

- Karen Worcester, Executive Director of Wreaths Across America

# Ways Volunteers Can Help!

You need help planning for wreath day!

Create a team of volunteers to support you all year round and on wreath day.

Help with clean up!

Setting up chairs and audio.

Lining up speakers, vocalists, Honor Guard, or Ceremonial Wreath Presenters.

Passing out programs and welcoming attendees!

Crowd control blocking off
parking
and directing
traffic.

Distributing wreaths to all who wish to participate.

Placing grave specific wreaths

for those who are not able to attend.

Overseeing wreath placements throughout the cemetery.

# **Community Outreach Checklist**

Reference the Dashboard Tutorial to learn how to send messages to your supporters!

Send messages
through your
Dashboard to
Sponsorship
Groups,
Sponsors, and
Event
Participants.

Mail, email, or hand-deliver formal letters of invitation to elected officials.

### **Be Sure to Include These Details in Your Messages:**



**Address:** Give as much information as you can about where volunteers can park on the day of the event, as well as the address and any other pertinent arrival details.



**Time:** Be very clear about what time the ceremony starts and what time the veteran wreaths will be placed. Include details for the placement of Grave Specific Requests too!



**Additional Info:** Let volunteers know who the featured speakers are at your ceremony, how wreaths will be passed out, and if refreshments will be provided.

You community will appreciate your clear communication about the wreath laying ceremony.

### **Media Contact Checklist**

Your local media wants "feel good stories" to share with your community! Inviting them to cover your event is a great way to share the mission and gather more support in the coming years.



NEED HELP SPREADING THE WORD ABOUT YOUR LOCATION AND EVENTS? REACH OUT TO SEAN SULLIVAN, OUR PR EXPERT!

Contact Information 207-230-4599

ssullivan@wreathsacrossamerica.org







Develop a list of media contacts.

Find out how they like to receive information (email, online, fax, or mail).

- ★ Prepare a media advisory to invite press to the event and customize a pre-event press release, using the Wreaths Across America templates on the Volunteer Resource Page.
  - ★ Collect bios of public figures who plan to attend to include in your press kits.
- ★ Follow up via phone or email with journalists to whom you sent the media advisory to **remind them of the event**.
- ★ If you expect TV coverage, arrange for special parking for satellite trucks.

# **Social Media Tips**

# Create a Facebook Page for your WAA Location to encourage your community to get involved!

- ★ DO share stories about heroes being honored or celebrated.
- ★ DO share stories about communities coming together to celebrate veteran's birthdays. There's no shortage of these stories!
- ★ DO share "Thank You" messages to heroes.
- ★ DON'T share notices about deaths or sickness.
- ★ DON'T share articles that are political or religious. Even if it's good news, this creates a platform for people to share disagreements.

# WREATHS across AMERICA SOCIAL MEDIA SUPPORT

READY TO GET STARTED ON SOCIAL MEDIA?

REACH OUT TO OUR RESIDENT

SOCIAL MEDIA PRO, SAMANTHA CLARK!

Contact Information 207-221-5169

sclark@wreathsacrossamerica.org







Social media content can include images, articles, links to the specific WAA website for your group, videos, fundraisers, new WAA campaigns and more!

# Two Weeks Before Wreath Day Checklist

Finalize Grave Specific List and placement details.

Watch for emails from your Regional Liaison Team!

Do you have your Ceremonial Flags?

Touch base with contact at location to confirm logistics.



Wreaths will be delivered during the 2 weeks leading up to wreath day.

Keep your phone close! Your driver will call you to coordinate delivery.

Respond quickly to emails from your community.

Adding a Page Alert to your page can be helpful!

# It's Wreath Day!

### **REMEMBER - HONOR - TEACH**

### **Last Minute Considerations:**



Arrive Early to Set Up: Be to the location at least an hour beforehand to allow you plenty of time to have everything ready to go for volunteers.



**Start on Time**: This shows respect for your guests time and their other commitments that day. It also promotes solidarity among the hundreds of groups nationwide holding simultaneous ceremonies.



Have Press Kits Ready: Have a dedicated person look for and direct journalists to the area where the ceremony will be held and provide each of them with a press kit.

The National start time is 12pm EST, for those locations wishing to hold theirs at the same time as Arlington National Cemetery. The ceremony
must be held on
National Wreaths
Across America
Day unless
permission is
received otherwise
by contacting your
Regional Liaison
Team.

You've worked hard for this day, so take the time to soak it all in and remember WHY you do what you do!

### **After Wreath Day:**

- ★ Did someone in your community go above and beyond to make your event special? We'd love to hear your story and help you recognize their efforts.
- ★ Did something newsworthy happen? Issue a press release, using one of the templates on the Volunteer Resource Page.
- ★ Send photos and other stories from your event to the WAA office at pr@wreathsacrossamerica.org or if you are interested in being featured on Wreaths Across America Radio, email WAAradio@wreathsacrossamerica.org.
- ★ If you have any questions or concerns that need to be addressed, contact your Regional Liaison Team.
- ★ Be sure to communicate with your location about when they would like volunteers to clean up the wreaths. Then reach out to your community to gather help!
- ★ Your Regional Liaison Team will email you after the first of the year to reinstate and stay active for the next wreath year.



### Listen to Wreaths Across America Radio!



#### Wreaths Across America Radio is a 24/7 Internet stream.

Its unique format of informational and inspiring content about members of the U.S. armed forces, their families, military veterans, and volunteers throughout the country and overseas who support the mission to Remember, Honor, and Teach.

Along with the informational and inspiring content Wreaths
Across America Radio plays a variety of music with the roots
firmly planted in patriotism with a country music thread running
through the core of the stream.

Wreaths Across America Radio has a live morning show every weekday morning from 6am to 10am eastern, along with a variety of special programs that support the mission.

You can listen anywhere at www.wreathsacrossamerica.org/radio, or by using the iHeart Radio app, Tuneln or Simple Radio apps, or download it at the App Store or Google!

### **Region 1 Liaison Team**

Terra Delong & Emily Carney 207-578-6277 region1@wreathsacrossamerica.org

### **Region 2 Liaison Team**

Miesa Bland & Janelle Eveld 207-578-6283 region2@wreathsacrossamerica.org

### **Region 3 Liaison Team**

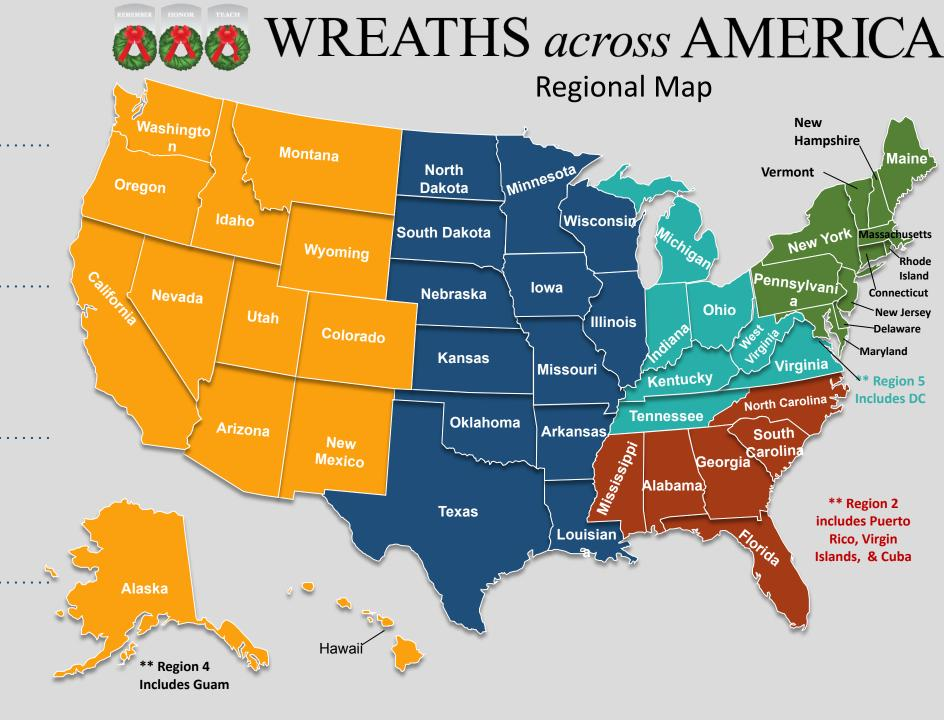
Stephanie Molina & Ana Diaz 207-578-6287 region3@wreathsacrossamerica.org

### **Region 4 Liaison Team**

Amber Rocha & David Koskelowski 207-578-6284 region4@wreathsacrossamerica.org

### **Region 5 Liaison Team**

Tiffany Lynch & Annie Brooks 207-578-6289 region5@wreathsacrossamerica.org



# Meet the Locations and Groups Team



Julie Bright **Director of Locations & Groups** 



Meagan Erickson **Asst. Director of Locations & Groups** 



**Region 1 Liaison Team Terra Delong & Emily Carney** 207-578-6277 region1@wreathsacrossamerica.org



**Region 2 Liaison Team** Miesa Bland & Janelle Eveld 207-578-6283 region2@wreathsacrossamerica.org



**Richelle Bergeson Finance Liaison** 



**Region 3 Liaison Team** Stephanie Molina & Ana Diaz 207-578-6287 region3@wreathsacrossamerica.org



**Region 4 Liaison Team** Amber Rocha & David Koskelowski 207-578-6284 region4@wreathsacrossamerica.org



**Region 5 Liaison Team Tiffany Lynch & Annie Brooks** 207-578-6289 region5@wreathsacrossamerica.org





