# Kindergarten Lesson Plan The Story of the Four Chaplains





Teacher:	Date:
Grade: Kindergarten	Lesson: The 4 Chaplains

OBJECTIVES: CCSS.ELA-LIT combination of drawing, dictatinarrate a single event or sever events, tell about the events in they occurred, and provide a rehappened	ng, and writing to al loosely linked the order in which	STRATEGIES:  Drawing/Coloring Writing Practice Think/Pair/Share Collaboration Discussion Questions Small Groups Large Group
MATERIALS:	of The Story of the Four the Four Chaplains Col Vocabulary Matching V	
Engage: Hook the students	T/P/S directions. The s partner, and share their T/P/S Question: Ask the After students have share their students have share the students have share the students have shared the students have shar	e students to define what it means to be a hero. ared with their partner, brainstorm some of their. Ask students what kind of people they usually think
<b>Explore:</b> Students make sense of a concept through observations.	students if they think the students that sometime things during a crisis. F	•
<b>Explain:</b> Teacher introduces formal vocabulary and language to students.	chaplain US Dorcho Harvard ship beliefs torpedo	ester life jacket Atlantic Ocean submarine
Elaborate: Students apply what they have learned.	events that happened to occurred and provide a Students will complete Worksheet. Students will complete Students will complete Worksheet.	e in an oral discussion in which they tell about the to the Four Chaplains in the order in which they reaction to what happened. The Story of the Four Chaplains Writing Practice the Four Chaplains Coloring Sheet. The Four Chaplains Vocabulary Matching
Evaluate: assessment.	Teachers should choos assessments.	se which activities to use as formal/informal
Enrichment/Service- Learning Project	•	ork in the school that go above and beyond what s. Students will write a thank you card to people who

Teacher:	Date:
Grade: Kindergarten	Lesson: The 4 Chaplains

### The Story of the Four Chaplains Writing Practice

Nane
The four chaplains
met when hey
went to anaplain
schoold-drydrd.
They were men of
different-religious
beliefs, but they


Teacher:	Date:
Grade: Kindergarten	Lesson: The 4 Chaplains
·	
<u> Decame a</u>	
	<del>_</del>
	~~~~~~~~~~~~~~~~~~~~~~~~~~~~~~~~~~~~~~
Inends di	<u> </u>
<u>Un Tebruc</u>	
<u> </u>	<u>41-7-27</u>
	7
	TW/011011
<del></del>	
·	
bodha an	#NAMV
	<del></del>
<del></del>	<del></del>
	<del></del>
<u>Shio collec</u>	
<del></del>	· · · · · · · · · · · · · · · · · · ·
<u>Dorcheste</u>	
<i>Doroneste</i>	n, when

Teacher:	Date:
Grade: Kindergarten	Lesson: The 4 Chaplains
:	
the ship w	zashit by
d torpedo	<u> </u>
The ship s	
To sink in	
Atlantic	CON. TO
<u> </u>	
	<u> </u>
as many c	JODE OS

Teacher:	Date:
Grade: Kindergarten	Lesson: The 4 Chaplains
<u>Inevoour</u>	l. Vv nen
	<u> Ki,., y W ji i, NewY ji i,</u>
<u> </u>	
lite idoket	
<u> HICJUNDI</u>	
	· · · · · · · · · · · · · · · · · · ·
	inev took
	HICY IVVI
	·
<u>^_                                </u>	
·	
IOCKOTS OT	IOTOOVO
	·
	<u>ongoloms</u>

Teacher:	Date:
Grade: Kindergarten	Lesson: The 4 Chaplains
<u>gave uo t</u>	AOMINOS I
<u>ionomotiner</u>	S On indi
<u> </u>	
tebruary	<del></del>
<u>i Chiuliy</u>	
·	
7~7~++257~+	
<u>odned fo</u> t	
<u>Uhdoldins</u>	<u>l/U/ III                                 </u>
<b>!</b>	
nonor of	<u> </u>
	<del></del>
TOUR NAME	
The state of the s	Const. Const. A

Teacher:	Date:
Grade: Kindergarten	Lesson: The 4 Chaplains

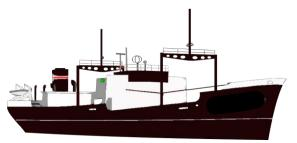


The Four Chaplains Coloring Sheet


Teacher:	Date:
Grade: Kindergarten	Lesson: The 4 Chaplains

Name\_\_\_\_\_

The Four Chaplains Vocabulary Matching Worksheet Draw a line from the word to the correct picture.



submarine



life jacket



**Four Chaplains** 



**Dorchester** 



torpedo